### Klick&Show



## IT'S ALL ABOUT THE SHOW!



### **Content**

**GET THE SHOW STARTED** BYOD and BYOM have become an integral part of modern working environments. With Kindermann Klick&Show, content can be 04 shared wirelessly and existing UC equipment be used – simply via Plug & Play! MADE FOR PRESENTATION - BYOD Wireless presentation without worrying about adapters and cable mess! Simply turn on the device, plug in the transmitter and you are ready to go. Present your content on the main display in a matter of seconds MADE FOR MEETINGS - BYOM Make use of existing UC equipment from your laptop with Klick&Show. Change camera perspectives, for example, to better 12 engage remote participants into the meeting. MADE FOR BUSINESS Benefit from a versatile solution that meets all requirements of professional working environments! Share content regardless of your 16 device platform or manufacturer, make meetings more immersive or use two displays simultaneously for increased productivity! MADE FOR EDUCATION Modern didactics believes that content becomes more comprehensible when all participants are involved and work together inter-20 actively. This makes intuitive, wireless presentation solutions indispensable. MANAGE THIS! The Kindermann Klick&Show ManageTool is the perfect utility for company-wide administration of Klick&Show systems. This makes administration, 24 configuration and data backup a breeze. **ONE BIG FAMILY** Discover which Klick&Show is best suited for your requirements and find the right accessories. Check out the full product range here in detail.



## GETTHE SHOW STARTED

Flexible, mobile and hybrid - get to the heart of the trend.

Bring Your Own Device (BYOD) has now become established and is changing the way we present and collaborate today: wirelessly! Not only would users like to share content from laptops, but also from smartphones or tablets – with no configuration, no cables and no wasted time.

And then there is working in hybrid teams. Video conferencing has become part of the daily routine – not only at work, but also in the classroom. This is where BYOM (Bring Your Own Meeting) comes into play: using video and audio equipment wirelessly with your own device and UC accounts such as Teams, Zoom, Webex etc..

Kindermann Klick&Show meets all these "New Work" requirements. Easy to use – compatible with standard devices and operating systems – truly versatile.



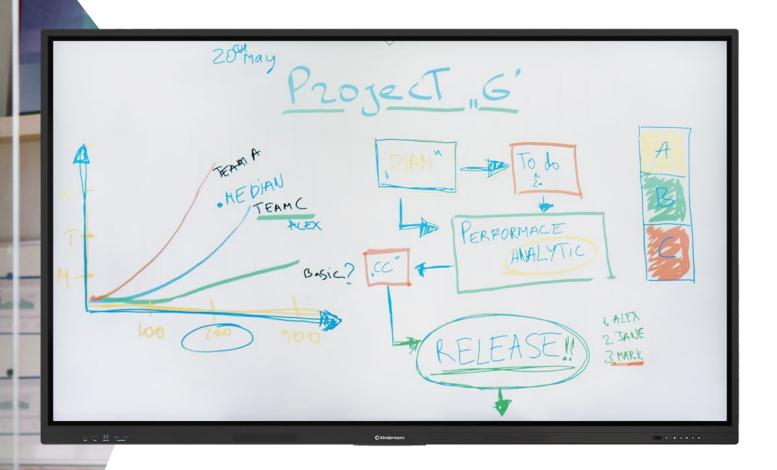
# IT'S ALL ABOUT THE KLICK!

The Show button makes presenting with Klick&Show incredibly easy and intuitive – this is true plug & play. Whatever video interface your computer may have, the right Klick&Show transmitter is available.

With its built-in WiFi module, the transmitters automatically connect to the Klick&Show base unit. A simple "Klick" on the transmitter's Show button starts or stops the streaming.







BYOD - Bring Your Own Device

## MADE FOR PRESENTATION



## YOUR DECISION. YOUR DEVICE.

Bring your own Device is not a new concept, but it is still a challenge when using traditional meeting rooms. That's why Kindermann designed Klick&Show to support all major transmission technologies for versatile use.



This makes wireless content mirroring to the main display a breeze – no matter which laptop or mobile device and which operating system is used. Pick the most convenient method: Klick&Show allows you to share content wirelessly via HDMI and

USB-C transmitters – simply plug in and start right away.

You can also share content by using the Klick&Show app for Windows or macOS or natively via AirPlay, Miracast or Google

Cast. Thanks to split-screen mode, up to four participants can simultaneously present and compare content on the same screen. Plus, the touch-back function allows you to reverse control laptops from an interactive main display.



BYOM - Bring Your Own Meeting

## MADE FOR MEETINGS


The nature of teamwork and how we collaborate with fellow teammates has changed. Bring Your Own Meeting (BYOM) is the obvious consequence of the changing way we work.





# YOUR MEETING YOUR RULES

Hybrid teams are commonplace nowadays and new concepts are needed for ad-hoc video meetings. Any meeting room or huddle space should meet this requirement in the simplest possible way.





And this is where Klick&Show K-FX series devices enter the stage, making it easy to wirelessly connect to USB devices such as video soundbars, cameras and speakerphones from your laptop.

Participants join the meeting using their own laptop and UC account, whether it's Teams, Zoom, Webex, Google or any other provider. Your laptop's content is mirrored wirelessly to the main display in the room, ensuring all other participants are kept involved.

BYOM - Bring Your Own Meeting

BYOM – refers to using video and audio equipment wirelessly from your own device and UC accounts such as Teams, Zoom, Webex and more.





## MADE FOR BUSINESS



# JOUR FIXE

Business environments require versatile solutions that go beyond simple presentations for connecting local and remote participants.

#### Universal BYOD & BYOM Conferencing:

Wirelessly present content from laptops and mobile devices on the main display and wirelessly connect to existing USB conferencing devices in the room. Klick&Show K-FX series devices are compatible to almost all USB cameras, USB video-/soundbars, USB speakerphones and professional

AEC (Acoustic Echo Cancelation) solutions available on the market. Furthermore, K-FX series devices are compatible to all leading UCC platforms, such as Microsoft Teams, Zoom, Cisco WebEx, Google Meet and more.

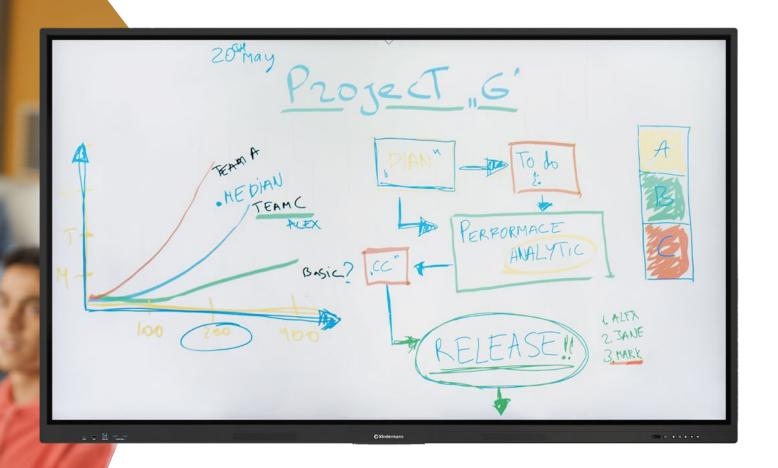
#### Plug & Play:

Klick&Show HDMI and USB-C transmitters are truly plug & play devices. It's as easy to use as connecting an external PC monitor: plug the transmitter into the video port of your computer or compatible HDMI- or









## MADE FOR EDUCATION



## LESSON LEARNED

Presentations in the world of education, whether it be in a classroom, lecture hall or for training adults, require particularly interactive and flexible solutions, since modern didactics believes that content becomes more comprehensible when all participants are involved and work together interactively.

Thanks to Klick&Show, teachers and students can wirelessly share and interactively edit content on the large main display, regardless of user device (laptop, tablet or smartphone) and operating system.

The result: more attention leads to more effective learning and teaching and ultimately more fun in the classroom.

Universal, cross-platform solution: From Windows, MacOS and Linux to iOS or Android – just present the way you like! Klick&Show has been designed as a highly



device-compatible, platform-independent presentation system for commercial use cases to support all major operating systems, including native support for Apple AirPlay, Miracast, and Google Cast.

#### Interactive Touch-Back function:

The Touch-Back function of Klick&Show allows to reverse-control your laptop from any compatible large-format interactive

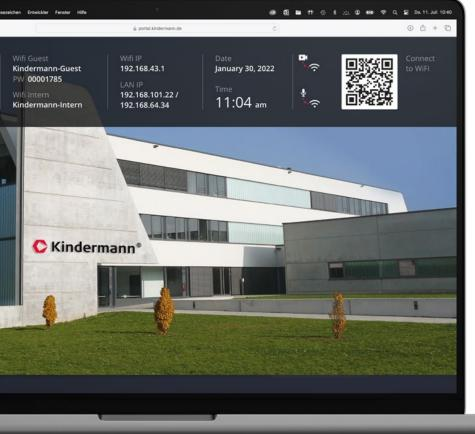
display or interactive whiteboard used as the main display device in the room, for more interactive meetings. The Touch-Back on Klick&Show even works in splitscreen mode to control multiple laptops at the same time, with only minimum latency for an intuitive workflow.

### Whiteboarding & Annotation:

Klick&Show comes fully featured with

indispensable tools for more productive meetings. In combination with a large-format interactive screen as your main display you can capture spontaneous brainstorming sessions using an empty canvas in Whiteboarding mode – or switch to Annotation mode to highlight or comment on relevant topics shown on the main screen. You can then capture screenshots and share them to all participants.

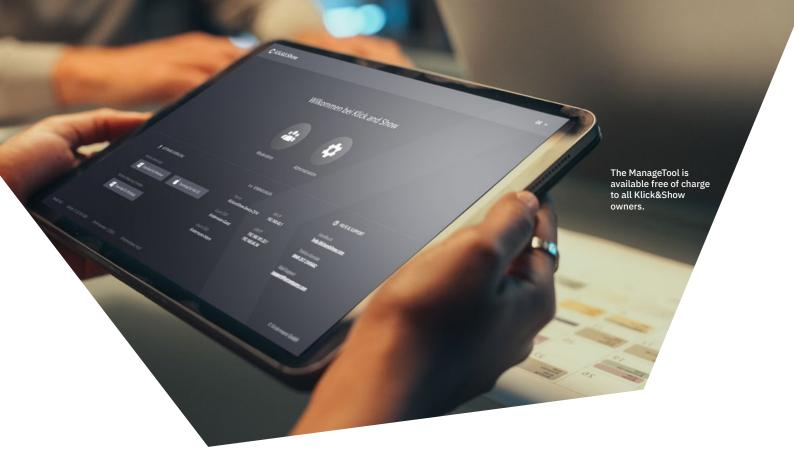
## MANAGE THIS!



The Klick&Show ManageTool is the perfect utility when it comes to managing multiple Klick&Show systems in a corporate network. It supports IT administrators and facility managers in the administration, configuration and data backup of Klick&Show.



Klick&Show ManageTool Visit our website for more information



#### Simple network integration

Convenient search function for easy detection and registration of devices in the network.

#### Centralized transmitter pairing

The ManageTool allows Klick&Show transmitters to be paired without having to be physically on site near the base unit. This simplifies for example the roll-out of new transmitters. At the same time, the transmitter firmware can also be updated.

#### Batch processing

Individual or all devices can be customized using the batch function, such as for:

- > Firmware updates
- > Deployment of harmonized configurations
- > Power cycling
- > Device factory reset
- > Change device admin password
- > Security settings customization

#### **User Management**

Create any number of user accounts and assign different rights.

#### **Logical Management**

The ManageTool adapts to your company structure. Devices can be assigned to various organizational units, such as locations, network areas and more.



# FEATURE OVERVIEW

Kindermann understands the needs of different user groups which is why we offer a comprehensive range of various Klick&Show products and accessories to also meet your specific requirements.

No matter which solution you choose: There is one thing they all have in common – they are intuitive to use and secure.

#### K-FX Plus

#### **Extended Dual-Functions:**

With two main displays and the integrated split screen function, K-FX Plus lets you display and compare content from up to 5 different devices simultaneously for more productive meetings. At the same time, two USB cameras can be used alternately for online meetings. What's more, the Dual UCC function allows existing USB devices to be used in two ways: either for wireless BYOM meetings, connected to K-FX Plus – or for traditional UCC meetings, connected to a stationary PC. Wired HDMI sources can be connected via the 4K-compatible HDMI input.

### K-FX Plus, K-FleX\*

\*with optional BYOM license key

### Universal BYOD & BYOM Con-

ferencing: Wirelessly present content from laptops and mobile devices on the main display and wirelessly connect to existing USB conferencing devices in the room. Klick&Show K-FX series devices are compatible to almost all USB cameras, USB video-/soundbars, USB speakerphones and professional AEC (Acoustic Echo Cancelation) solutions available on the market. Furthermore, K-FX series devices are compatible to all leading UCC platforms, such as Microsoft Teams, Zoom, Cisco WebEx, Google Meet and more.

### K-FX Plus, K-FleX, K-40

Plug & Play: Klick&Show HDMI and USB-C transmitters are truly plug & play devices. It's as easy to use as connecting an external PC monitor:

plug the transmitter into the video port of your computer or compatible HDMI- or USB-C device and click the Show button to wirelessly share live content to the main screen. In addition, a software PC-client can also be used for software-only access to the meeting.

#### ALL

#### Universal, cross-platform solution:

From Windows, MacOS and Linux to iOS or Android – just present the way you like! Klick&Show has been designed as a highly device-compatible, platform-independent presentation system for commercial use cases to support all major operating systems, including native support for Apple AirPlay, Miracast, and Google Cast.

#### Low-latency wireless transmission:

Despite the signal transmission working without a cable, your screen will be mirrored in brilliant quality with up to 4K resolution with virtually no visible latency, which is an outstanding feature of Klick&Show.

### High-resolution 4K split-screen output:

With Klick&Show, you can show and compare content from up to 4 different devices simultaneously on a single main screen for more productive meetings. The split image is output in high 4K resolution for optimum readability of even detailed content.

#### Interactive Touch-Back function:

The Touch-Back function of Klick&Show allows to reverse-control your laptop from any compatible large-format interactive display or interactive whiteboard used as the main display device in the room, for more interactive meetings. The Touch-Back on Klick&Show even works in split-screen

mode to control multiple laptops at the same time, with only minimum latency for an intuitive workflow.

#### Whiteboarding & Annotation:

Klick&Show comes fully featured with indispensable tools for more productive meetings. In combination with a large-format interactive screen as your main display you can capture spontaneous brainstorming sessions using an empty canvas in Whiteboarding mode – or switch to Annotation mode to highlight or comment on relevant topics shown on the main screen. You can then capture screenshots and share them to all participants.

#### Extended screen:

Professionals will love the ability to choose between either the primary or secondary laptop desktop to be mirrored. The extended desktop option allows for perfect Powerpoint presentations with preview functionality.

#### Join 30 participants in a meeting:

Up to 30 devices can be connected at the same time to a Klick&Show base, either using any of 4 types of WiFi transmitters, the available software PC-Client, the native AirPlay, Miracast, or Google Cast protocol, or the free Android app. Use the Klick&Show moderator function to manage your potential presenters via thumbnails.

#### Security matters:

IT security is crucial in commercial

environments. Klick&Show provides a high level of data security through a secure WiFi transmission based on AES WPA2/3 PSK authentication. As a further protective measure, the captured laptop content stream receives an additional 2nd level of up to 256/1024-bit encryption, before the actual data is being wirelessly transmitted.

### Corporate network integration and administration:

Klick&Show's built-in configurable WiFi hotspot and webserver allows fast and simple Plug & Play setup in typical environments without the need for any enterprise network integration. Klick&Show comes pre-configured and ready-to-use. However, the system can be configured as a part of a corporate network, for example in large-scale deployments, with even separate routing for staff and guests, or to provide internet access and centralized remote IP administration.

#### Digital signage function:

Thanks to the integrated digital signage function, you can use the display of your Klick&Show system even when no meetings are taking place. Depending on day and time, any web content can be loaded, and the existing display can be used to show the information.

### K-FX Plus

#### **Features**

**Universal**, cross-platform wireless solution for BYOD presentations and BYOM conferencing

BYOD – Present wirelessly via transmitter, apps for Windows, MacOS, Android or via AirPlay, Miracast and Google Cast

**BYOM** - Wireless conferencing with brilliant HQ camera resolution up to 1080p@30Hz

**Dual-Screen function** via 2 HDMI outputs in 4K & 1080P resolution for best picture quality

**Split-Screen function** for simultaneous presentation of up to 4+1 participants on 2 main displays

**Dual-Cam function** offers different perspectives for remote online participants thanks to 2 switchable USB cameras

Dual-UCC function allows existing USB devices to be used in two ways: either for wireless BYOM meetings, connected to K-FX Plus - or for traditional UCC meetings, connected to a stationary PC

**Dual-Desktop function** for simultaneous streaming of primary and extended desktop in BYOM meetings

Reverse mirroring of the main display to share local content with remote participants in a BYOM call

**4K HDMI input** for sharing content from wired HDMI sources

4 types of Klick&Show transmitters are available to choose from: 4K and 1080P, both HDMI and USB-C

**Add more transmitters** to include more participants in the meeting and to increase device compatibility

Full enterprise network integration possible, with total control for administrators via the built-in web interface or the free ManageTool

Intuitive-to-use and secure



### Double your benefit!

Klick&Show K-FX Plus transforms traditional meeting rooms into hybrid Dual-Screen conference rooms, facilitating collaboration between the office and remote participants. It wirelessly connects laptops to the two main displays and to existing USB devices in the room, such as video- or soundbars, cameras and speakerphones for both, wireless local presentations (BYOD) and online meetings (BYOM), while the Dual-Cam function allows you to offer different perspectives to remote online participants by using two USB cameras.

Kindermann Klick&Show K-FX Plus - The ultimate solution for wireless conferencing and collaboration. With extended Dual-Functions for wireless meetings twice as productive.



Klick&Show K-FX Plus Visit our website for more information



With its integrated Dual-Screen functionality, K-FX Plus allows you to use two main displays at the same time, making meetings particularly well-organized and productive.

This allows you to keep an eye on your online meeting participants on the one hand and present local content on the other, which you can also share with external attendees.



The Dual-Cam function allows you to offer different perspectives to remote online participants by using two USB cameras alternately for BYOM meetings wirelessly on your laptop or, thanks to the Dual-UCC function, also via USB cable on a stationary room PC.

What's more, K-FX Plus lets you receive a mirrored live view of the entire main display for sharing collaborative local content with remote participants in a BYOM call. Content from wired HDMI sources, such as a stationary PC or a document camera, can be presented via the integrated 4K-compatible HDMI input.

You can also benefit from the innovative Dual-Desktop function in BYOM meetings and combine the Klick&Show transmitter and app to simultaneously transmit two different desktop contents of the same laptop to the main display.

### K-FleX

#### **Features**

**Universal**, cross-platform wireless solution for BYOD presentations and (as an option) for BYOM conferencing

BYOD – Present wirelessly via transmitter, apps for Windows, MacOS, Android or via AirPlay, Miracast and Google Cast

BYOM – Wireless conferencing with brilliant HQ camera resolution up to 1080p@30Hz. The BYOM license key (7488000366) can flexibly be upgraded at the time of purchase or later

Best picture quality via HDMI output in 4K60 resolution

**Split-Screen function** for simultaneous presentation of up to 4 participants on the main display

**Dual-Desktop function** for simultaneous streaming of primary and extended desktop in BYOM meetings

Reverse mirroring of the main display to share local content with remote participants in a BYOM call

**4K HDMI input** for sharing content from wired HDMI sources

4 types of Klick&Show transmitters are available to choose from: 4K and 1080P, both HDMI and USB-C

Full enterprise network integration possible, with total control for administrators via the built-in web interface or the free ManageTool

Intuitive-to-use and secure



### **Expandable Wireless Collaboration!**

Klick&Show K-FleX is the new generation of expandable wireless collaboration systems for universal use in meeting rooms, huddle spaces and classrooms. The K-FleX core version already comes with a versatile set of functions for users to present audiovisual content from laptops or mobile devices in a truly simple way (BYOD) — with no cables, no hassle, and no wasted time. The optional Klick&Show BYOM License Key further transforms K-FleX into a comprehensive BYOM wireless conferencing system — turning traditional meeting rooms into conference rooms for hybrid meetings between the office and remote participants.

Kindermann Klick&Show K-FleX – The flexible solution for advanced wireless collaboration. Designed to grow with your needs for modern working environments.



Klick&Show K-FleX Visit our website for more information





Complete your Klick&Show system with the matching Klick&Show 4K WiFi transmitters.

Laptop users without transmitter simply launch the Klick&Show client app for Windows or MacOS to mirror 4K content to the main screen. Content from mobile phones and tablets can be shared just as easily via AirPlay, Miracast, Google Cast or via the free Android app.

What's more, K-FleX lets you receive a mirrored live view of the entire main display for sharing collaborative local content with remote participants in a BYOM call. Content from wired HDMI sources, such as a stationary PC or a document camera, can be presented via the integrated 4K-compatible HDMI input.

You can also benefit from the innovative Dual-Desktop function in BYOM meetings and combine the Klick&Show transmitter and app



to simultaneously transmit two different desktop contents of the same laptop to the main display.

### K-40

#### **Features**

**Universal**, cross-platform wireless solution for BYOD presentation

BYOD – Present wirelessly via transmitter, apps for Windows, MacOS, Android or via AirPlay, Miracast and Google Cast

Best picture quality via HDMI output in 4K60 resolution

**Split-Screen function** for simultaneous presentation of up to 4 participants on the main display

4 types of Klick&Show transmitters are available to choose from: 4K and 1080P, both HDMI and USB-C

Add more transmitters to include more participants in the meeting and to increase device compatibility

Full enterprise network integration possible, with total control for administrators via the built-in web interface or the free ManageTool

Intuitive-to-use and secure



#### Klick&Show as easy as that!

Klick&Show K-40 is a universal wireless presentation system, which perfectly fits into meeting rooms, huddle spaces as well as class- and training rooms, supporting BYOD (Bring your own device). Klick&Show allows users to share audio-visual content from their laptops or mobile devices in a simple way – with no cables, no hassle, and no wasted time.

Complete your Klick&Show system with the matching Klick&Show WiFi transmitters. Simply connect a transmitter to your device and click the Show button to mirror live content to the main screen. Keep your meeting table perfectly organized with the TRAY-4K in a matching design.

Laptop users without transmitter simply launch the Klick&Show client app for Windows or MacOS to mirror content to the main screen. Content from mobile phones and tablets can be shared just as easily via AirPlay, Miracast, Google Cast or via the free Android app.

Just present the way you like: with or without WiFi transmitter – with or without PC-client – all mixed in the same meeting!



Klick&Show K-40
Visit our website for more information



#### Klick&Show TRAY-4K

The Klick&Show TRAY-4K serves to hold up to 4 Klick&Show transmitters of all types. Its sleek design was created to accommodate both the new 4K transmitters and previous Full-HD transmitters and allows convenient access from 3 sides. Constructed from high-quality plastic.



Klick&Show Miracast WiFi Dongle USB WiFi dongle for enabling Miracast on Klick&Show K-40 wireless presentation systems.



Accessories
Visit our website for more information

# KLICK AND SHOW

Complete your Klick&Show system with the matching Klick&Show WiFi transmitters to include more participants in the meeting and to increase device compatibility. Four types of Klick&Show transmitters are available to choose from: either in 4K or 1080P transmission quality, both HDMI and USB-C.

Klick&Show HDMI and USB-C transmitters are truly plug & play devices and facilitate completely software and driver-free content mirroring. It's as easy to use as connecting an external PC monitor: plug the transmitter into the video port of your computer or compatible HDMI or USB-C device and click the Show button to wirelessly share live content to the main screen. All transmitter types allow mirroring of either primary or extended desktop.

Outstanding performance is guaranteed thanks to the hardware-accelerated transmission technology. An integrated chip delivers

ultra-low latency streaming, so your content is mirrored wirelessly to the main display in brilliant quality with up to 4K resolution, without using up your laptop's processing power.

Connected to Windows or MacOS computers, transmitters support the "touchback" function, allowing the computer to be operated remotely via an interactive display at the base unit. Keep your meeting table organized with the optional TRAY-4K in the matching design.

Laptop users without transmitter simply launch the Klick&Show client app for Windows or MacOS to mirror content to the main screen. Content from mobile phones and tablets can be shared just as easily via AirPlay, Miracast, Google Cast or via the free Android app.

#### Klick&Show 4K transmitters - anything is possible

Klick&Show 4K transmitters facilitate content mirroring in extra high resolution. The appealing design features a multi-color LED status display and, alongside the Show button, two function keys for triggering additional functions. While a "Klick" on the transmitter's Show button starts and stops the streaming, the function keys allow for example the transmission to be temporarily paused or to switch from split screen mode into full screen view. Combined with K-FX Plus and K-FleX, further function definitions can even be customized, for example to trigger the Dual-Cam function, the Dual-UCC function or the HDMI input.

The two function keys on Klick&Show 4K transmitters provide direct access to enhanced functions to boost productivity in your meetings.









Transmitter	4K HDMI	4K USB-C	HDMI	USB-C
Connector	HDMI, USB-A	USB-C	HDMI, USB-A	USB-C
Compatible base unit	K-FX Plus, K-FleX, K-FX, K-40	K-FX Plus, K-FleX, K-FX, K-40	K-FX Plus, K-FleX, K-FX, K-40	K-FX Plus, K-FleX, K-FX, K-40
Integrated CD-ROM memory	yes, when paired with K-FX series	yes, when paired with K-FX series	yes, when paired with K-FX series	yes, when paired with K-FX series
USB standard	2.0	2.0	2.0	2.0
Input resolutions	up to 3840×2160p@30Hz	up to 3840×2160p@30Hz	up to 2540×1440@60Hz	up to 2540×1440@60Hz
Video standard	HDMI 1.4, HDCP 1.4	DP 1.2, eDP 1.4, HDCP 1.3	HDMI 1.4, HDCP 1.4	DP 1.2, eDP 1.4, HDCP 1.3
Audio	2CH PCM	2CH PCM	2CH PCM	2CH PCM
USB HID function	yes	yes	yes	yes
Frame rate	60 fps (max.)	60 fps (max.)	60 fps (max.)	60 fps (max.)
Output resolution	3840×2160p (max.)	3840×2160p (max.)	1080p (max.)	1080p (max.)
Latency	< 80 ms	< 80 ms	< 100 ms	< 100 ms
WiFi frequency band	2.4 / 5 GHz	2.4 / 5 GHz	2.4 / 5 GHz	2.4 / 5 GHz
WiFi standard	WiFi 6 (IEEE 802.11b/g/n/ac/ax)	WiFi 6 (IEEE 802.11b/g/n/ac/ax)	WiFi 5 (IEEE 802.11b/g/n/ac)	WiFi 5 (IEEE 802.11b/g/n/ac)
WiFi antennas	MIMO 2×2	MIMO 2×2	MIMO 2×2	MIMO 2×2
WiFi bandwidth	up to 866 Mbps	up to 866 Mbps	up to 866 Mbps	up to 866 Mbps
WiFi range	Typical: 35 m without obstacle	Typical: 35 m without obstacle	Typical: 35 m without obstacle	Typical: 35 m without obstacle
WiFi security standard	WPA PSK, WPA2 PSK, WPA3 PSK	WPA PSK, WPA2 PSK, WPA3 PSK	WPA PSK, WPA2 PSK	WPA PSK, WPA2 PSK
Operation	tactile (1x main button, 2x function keys)	tactile (1x main button, 2x function keys)	sensor button,vibration feedback	sensor button,vibration feedback
Function keys	2×, customizable for K-FX Plus, K-FleX	2×, customizable for K-FX Plus, K-FleX	none	none
LED	multi-color	multi-color	dual-color (green / red)	dual-color (green / red)
Dimensions (W × D × H)	77 × 77 × 18 mm	77 x 77 x 18 mm	80 × 60 × 15 mm	80 × 60 × 15 mm
Connection cable (length)	ca. HDMI 11 cm, USB 20 cm	ca. 11 cm	ca. HDMI 11 cm, USB 20 cm	ca. 11 cm
Weight	ca. 100 g	ca. 90 g	ca. 100 g	ca. 90 g
Power consumption	ca. 2,5 W	ca. 2,5 W	2,5 W	3 W
Power supply	via USB 5V	via USB 5V	via USB 5V	via USB 5V
Part number	7488000364	7488000365	7488000344	7488000345



Klick&Show Transmitter

Visit our website for more information about our transmitters.

# FACTS AND MORE



www.klickandshow.com

#### Technical specifications

Wirele	ess mirroring of screen content (BYOD)
Wirele	ess transmission of USB camera/audio (BYOM)
Comp	atible transmitters
Windo	ows 10 / 11
macO	S
Mobil	e devices
Mirac	ast support
Maxin	num resolution, wireless
Simul	taneous connections RJ45
Simul	taneous connections internal WLAN
Splits	creen
Low la	atency mouse cursor
Touch	n-back / USB-HID support
WiFi f	requency band
WiFis	standard
WiFi a	antennas
WiFi b	pandwidth
Secur	ity standard
HDMI	output
HDCP	version
HDMI	input / max. resolution
Audio	input
Audio	output (analog)
USB 2	2.0 (type C)
USB 2	2.0 (type A)
USB 3	3.0 (type C)
USB 3	8.0 (type A)
USB 3	3.0 (type B)
LAN (	RJ45)
PoE s	tandard
Contr	ol
Powe	r consumption
Dort n	number

K-FX Plus	K-FleX	K-40	
yes	Yes	yes	
yes	as an option, with BYOM licence key	-	
HDMI, USB-C, 4K HDMI, 4K USB-C	HDMI, USB-C, 4K HDMI, 4K USB-C	HDMI, USB-C, 4K HDMI, 4K USB-C	
Transmitter / Klick&Show App for Windows / Miracast / Google Cast	Transmitter / Klick&Show App for Windows / Miracast / Google Cast	Transmitter / Klick&Show App for Windows / Google Ca / Miracast (with optinal Miracast USB WiFi Adapter)	
Transmitter / Klick&Show App for macOS / AirPlay / Google Cast	Transmitter / Klick&Show App for macOS / AirPlay / Google Cast	Transmitter / Klick&Show App for macOS / AirPlay / Google Cast	
USB-C transmitter (DP ALT mode required) / Android App / AirPlay / Miracast / Google Cast	USB-C transmitter (DP ALT mode required) / Android App / AirPlay / Miracast / Google Cast	USB-C transmitter (DP ALT mode required) / Android App / AirPlay / Google Cast / Miracast (with opt. USB WiFi Adapter)	
yes, integrated Direct (P2P), over-Infrastructure (MS MICE)	yes, integrated Direct (P2P), over-Infrastructure (MS MICE)	optional Direct (P2P), over-Infrastructure (MS MICE)	
4K: with 4K Transmitter / Klick&Show App / Airplay; 1080p: with Full-HD Transmitter / Miracast / Google Cast	4K: with 4K transmitter / Klick&Show App / Airplay; 1080p: with Full-HD transmitter / Miracast / Google Cast	4K: with 4K Transmitter / Klick&Show App; otherwise 1080p	
more than 30	more then 30	more than 30	
up to 16	up to 16	up to 16	
up to 4 + 1 simultaneously, layout adjustable	up to 4 simultaneously, layout adjustable	up to 4 simultaneously, layout adjustable	
yes, Klick&Show App for Windows / macOS	yes, Klick&Show App for Windows / macOS	yes, Klick&Show App for Windows / macOS	
yes, for interactive displays, whiteboards, projectors	yes, for interactive displays, whiteboards, projectors	yes, for interactive displays, whiteboards, projectors	
2.4 / 5 GHz	2.4 / 5 GHz	2.4 / 5 GHz	
WiFi 6 (IEEE 802.11b/g/n/ac/ax)	WiFi 6 (IEEE 802.11b/g/n/ac/ax)	WiFi 5 (IEEE 802.11b/g/n/ac)	
2×2 MIMO + 1×1 MIMO (Miracast)	2×2 MIMO + 1×1 MIMO (Miracast)	2×2 MIMO	
up to 1200 Mbps	up to 1200 Mbps	up to 1200 Mbps	
WiFi: WPA PSK, WPA2 PSK, WPA3 PSK – Video transmission encrypted with AES-256 bit + RSA1024 bit	WiFi: WPA PSK, WPA2 PSK, WPA3 PSK – Video transmission encrypted with AES-256 bit + RSA1024 bit	WiFi: WPA PSK, WPA2 PSK – Video transmission encrypted with AES-256 bit + RSA1024 bit	
HDMI MAIN: HDMI 2.0 / 3840×2160@60/30 Hz, 1920×1080@60Hz, 1280×720@60Hz; HDMI SUB: 1920×1080@60Hz, 1280×720@60Hz	1× HDMI 2.0 / 3840×2160@60/30 Hz, 1920×1080@60Hz, 1280×720@60Hz	1× HDMI 2.0 / 3840×2160@60/30 Hz, 1920×1080@60Hz, 1280×720@60Hz	
HDMI MAIN: HDCP 1.4, HDCP 2.2; HDMI SUB: HDCP 1.4	HDCP 1.4, HDCP 2.2	HDCP 1.4, HDCP 2.0	
yes, up to 3840×2160@30Hz	Yes, up to 3840×2160@30Hz	-	
Transmitter / Klick&Show App / AirPlay / Miracast / Google Cast	Transmitter / Klick&Show App / AirPlay / Miracast / Google Cast	Transmitter / Klick&Show App / AirPlay / Google Cast / Miracast (optional)	
1× 3.5 mm stereo jack	1× 3.5 mm stereo jack	1× 3.5 mm stereo jack	
1× (side, pairing)	1× (front)	1× (front)	
1× Pairing, 1× Cam2, 2× Touch MAIN/SUB	1× (front)	1× (front)	
1× USB UC Devices/Cam1 (rear), 5V / 1.5 A (max. 20 Watts via all USB 3.0 ports)	1× (rear), 5V / 1.5 A (max. 20 Watts via all USB 3.0 ports)	-	
2x USB UC Devices/Cam1 (rear), 5V / 1.5 A (max. 20 Watts via all USB 3.0 ports)	1× (rear), 5V / 1.5 A (max. 20 Watts via all USB 3.0 ports)	1× (back)	
1x USB 3.0 host connection for USB device hub switching	-	-	
2× 1000 Mbps, LAN 1 with PoE plus	2× 1000 Mbps, LAN 2 with PoE	1× 1000 Mbps with PoE, 1× 100 Mbps	
PoE plus – IEEE802.3at	IEEE802.3af IEEE802.3af		
Web GUI, Telnet, RS232, 2x GPI	Web GUI, Telnet, RS232	Web GUI, Telnet, RS232	
max. 36 W	max. 36 W	max. 18 W	
7488000362	7488000361   BYOM License Key 7488000366	7488000315	

#### Picture credits:

AdobeStock: (JLco) Julia Amaral, Gorodenkoff, Jacob Lund, JonoErasmus, Gorodenkoff, Kostiantyn, fizkes Mockup: www.anthonyboyd.graphics

#### Kindermann GmbH

Mainparkring 3 | 97246 Eibelstadt | Germany Tel. +49 9303 9840-0 | Fax +49 9303 9840-101 Printed in Germany | 09/2024 | 0101005001

www.kindermann.com

Subject to change in the interest of progress. Illustrations and technical specifications may contain additional options and are not binding for the design. All dimensions are subject to the usual tolerances.

